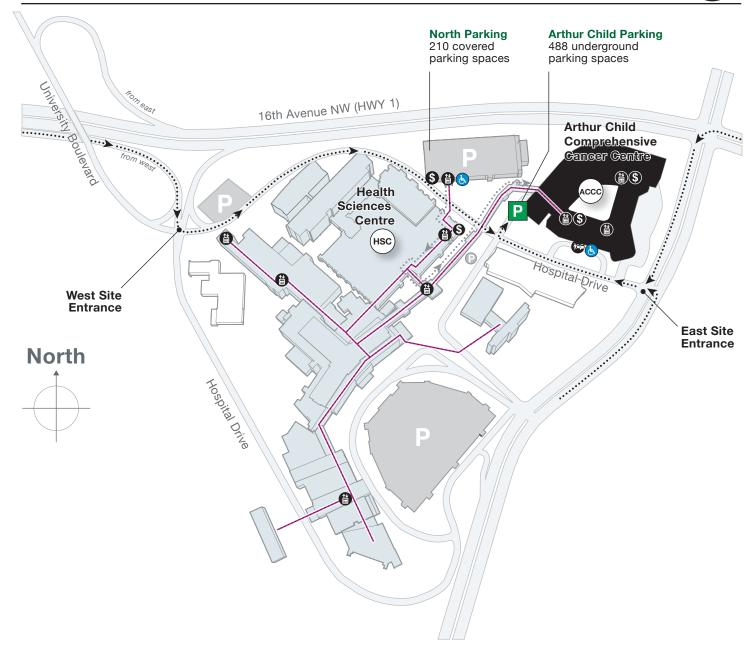


Visiting Arthur Child Comprehensive Cancer Centre





Use the Best Site Entrance

- If approaching from the east, use the East Site Entrance off 29th Street NW.
- If approaching from the west, use the Hospital Drive turn-off from 16th Avenue.

Parking & Drop-Off

- The Arthur Child Parking Lot is the best parking option.
- If parking is not available in the Arthur Child Parking Lot, then use North Parking.

Getting to the Arthur Child Cancer Centre from the Underground Parking Lot

- Within the Arthur Child Parking, use the West, East, or North elevator banks to access the Main Level.
- The Site Connector can be access from Level 2.

Getting to the Arthur Child Cancer Centre from North Parking

 Use the bridge on the 3rd level of the North Parking to enter into the Health Sciences Centre. Follow directions to the Site Connector. When you arrive, follow directions to the Arthur Child, when you arrive you will be on Level 2.

Legend

P

Primary parking lots

P

Secondary surface parking



Best drop-off point

Accessible parking



Elevator



Site Connector: pathway of connected corridors that will take you to any building

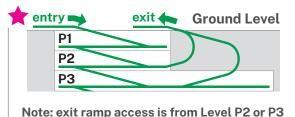


Pay by plate meter

Arthur J.E. Child Comprehensive Cancer Centre

Parking Level P1

Arthur Child parkade: public parking levels





Once you park, take note of:

Parking floor Level: P1 Aisle: Outside, Middle, or Inside

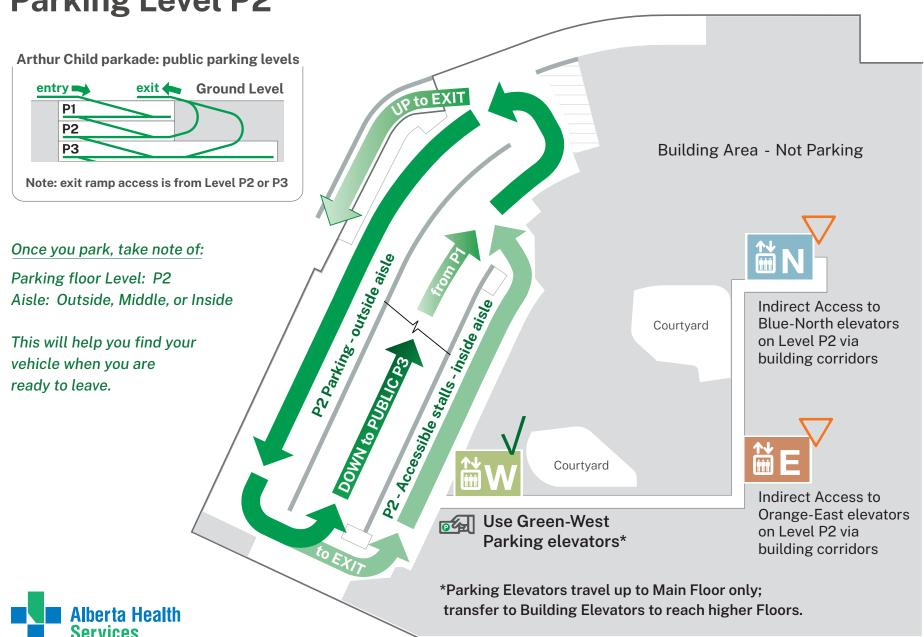
This will help you find your vehicle when you are ready to leave.





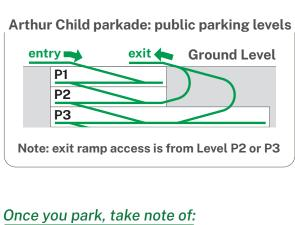
Arthur J.E. Child Comprehensive Cancer Centre

Parking Level P2



Arthur J.E. Child Comprehensive Cancer Centre

Parking Level P3



Parking floor Level: P3 Aisle: Outside, Middle, or Inside Nearest elevators: Green-West or Blue-North

This will help you find your vehicle when you are ready to leave.





*Parking Elevators travel up to Main Floor only; transfer to Building Elevators to reach higher Floors.